Outlier elimination with pre-denoising and Non-Linear Filter

B.Kavipriya¹, R.Kavitha²

¹II-M.E-CSE-Parisutham Institute of Technology & Science, Thanjavur.

²Professor-Parisutham Institute of Technology & Science, Thanjavur.

Mail-id-kavibalaguru93@gmail.com

Abstract-The exception identification issue for element framework is figured as a decay issue with low rank and inadequate matrices, and additionally recast as a semi-unequivocal programming problem.a quick calculation is exhibited to tackle the subsequent issue while keeping the arrangement lattice structure and it can extraordinarily decrease the computational cost standard inside point method.the the computational weight is further lessened by appropriate development of subsets of the crude information without disregarding low rank property of the included matrix.the proposed strategy can make correct recognition of anomalies if there should arise an occurrence of no or little clamor in vield observations.in instance of critical commotion, a novel approach in view of under-examining with averaging is created to denoise while holding the saliency of outliers, and so sifted information empowers effectively exception location with the proposed technique while the current separating technique can give much better parameter estimation contrasted and that in light of the crude information.

Index terms:denoising,interior point methods,low rank matrix,matrixdecomposition,outlierdetection,semidefini te programming(SDP),sparsity,system identification.

I.INTRODUCTION

Information mining (the examination venture of the "Learning Discovery in Databases" process, or KDD), an interdisciplinary subfield of software engineering is the computational procedure of finding examples in vast datasets including techniques at the intersection.artificialintelligence, machinelearning, measurements, and database frameworks. The general objective of the information mining procedure is to remove. data from an informational index and change it into a reasonable structure for further use. For case, the information mining step may distinguish different gatherings in the information, which can then be utilized to get more exact expectation comes about by a choice emotionally supportive network. Neither the information gathering, information arrangement, nor result translation and revealing are a piece of the information mining step, yet do have a place with the general KDD handle as extra steps. The Knowledge Discovery in Databases (KDD) process is normally characterized with the stages:

- Data Mining
- Interpretation/evaluation
- Data understanding
- Data preparation
- Modeling
- Evaluation
- Deployment

A streamlined procedure, for example, pre-preparing, information mining, and results approval.

OUTLIER

Information mining is picking up significance in our everyday applications because of the expansion in utilization of information in huge volumes this prompts to build the span of capacity repository. This highlight pulls in different learning calculations to ensure that the information to be extricated ought to be with no kind of deviations from at first put away information in the warehouse [1].

II.HAMPEL OUTLIER DETECTION(HOD)

A Hampel Outlier Detection is an intellectual guide inside which the relations between the components (e.g. ideas, occasions, extend assets) of a "mental scene" can be utilized to process the "quality of effect" of these elements. They may take a gander at first become flushed like Hasse graphs however they are most certainly not. Spreadsheets or tables are utilized to delineate into networks for further computation. Examples In business FCMs can be utilized for item arranging, In financial aspects, FCMs bolster the utilization of amusement hypothesis in more mind boggling settings and so on.. Mappers - a global online group for the investigation and the representation of Hampel Outlier Detections offer support for beginning with

FCM and furthermore give a MS-Excel based apparatus that can check and examinations FCMs.

HAMPEL FILTER

The Hampel channel has a place with the class of decision based directs discussed in the book by Astola and Kuosmanen , who observe that the basic thought has been rethought again and again.Note that k is the yield of the standard center channel, so the Hampel channel abatements to the standard center channel when t = 0. which contains four sections: a piecewise-coordinate "walk and-slope" signal showed up as the diminish solid line in the plot, zero-mean Gaussian foundation commotion standard deviation σ = 0.1 corrupting the underlying 240 reasons for the progression, a sinusoidal fragment with period 29 and adequacy 0.3, appearing from k = 100 to k = 420, and detached spikes appearing at changed core interests.

ANOMALY DETECTION FOR DISCRETE FOR SEQUENCES: A SURVEY

This study endeavours to give an exhaustive and organized review of the current research for the issue of recognizing inconsistencies in discrete/typical sequences[6].hese issue definitions are: 1) distinguishing odd arrangements regarding a database of ordinary groupings; 2) recognizing an abnormal subsequence inside a long succession; and 3) recognizing an example in an arrangement whose recurrence of event is irregular.

Observation from this paper

In this review, three diverse issue plans that are pertinent in fluctuated application spaces. We take note of that these three plans are not comprehensive and the oddity identification issue may be figured in different ways likewise, however the greater part of the current work can be secured under the three details talked about here. we have given an abnormal state examination of qualities and impediments of different Online irregularity discovery and taking care of multivariate successions, is likewise a vital course for future research.

SVDD-BASED OUTLIER DETECTION ON UNCERTAIN DATA

Exception location is a vital issue that has been considered inside different research ranges and application spaces. The proposed approach works in two stages. In the initial step, a pseudo-preparing set is created by appointing a certainty score to each info case, which shows the probability of an illustration tending typical class. In the second step, the created

certainty score is joined into the bolster vector information depiction preparing stage to build a worldwide.

Discernment from this paper

Anomaly location on unverifiable information is testing and requesting, because of the expansion in applications, for example, misrepresentation recognition. This paper has proposed a SVDD-construct approach for anomaly location with respect to dubious data. Substantial tests have shown that our proposed approach performs superior to the GMM, SVDD, and DI-SVDD models as far as execution and affectability to commotion contained in the information.

ANOMALY DETECTION VIA ONLINE DETECTION PRINCIPAL COMPONENT ANALYSIS

Abnormality identification has been a vital research subject in information mining and machine learning. Some genuine applications, for example, interruption or charge card extortion discovery require a successful and proficient structure to recognize digressed information instances[7]. In this paper, we propose a web based oversampling vital part investigation (osPCA) calculation to address this issue, and we go for recognizing the nearness of anomalies from a lot of information by means of a web based refreshing strategy.

Discernment from this paper

An online peculiarity discovery technique in light of oversample PCA. We demonstrated that the osPCA with LOO procedure will open up the impact of exceptions, and in this manner we can effectively utilize the variety of the predominant important bearing to recognize the nearness of uncommon however strange information.

III.OVERVIEW OF EXISTING SYSTEM

• Kernel K implies bunching

K implies bunching has demonstrated excessively powerful in both time and space many-sided quality of calculation, however bit component ought to be consolidated with k intends to segment the higher dimensional informational collection into a lower dimension[9].

• Kernel LOF-Based Method

To adapt to datasets with fluctuating densities, a neighbourhood thickness based technique to figure

probability values for each information. Propelled by the (Likelihood Outlier Factor) LOF calculation, the fundamental thought is to look at the relative separation of an indicate its nearby neighbours in highlight space.

DISADVANTAGES OF EXISTING SYSTEM

- Suffers to solve in lower dimensional data set
- Use distributed and approximate versions of kernel k-means to handle large datasets
- Need to compute and store n x n kernel matrix
- False alarm rate is high compare to proposed method

OVERVIEW OF PROPOSED SYSTEM

Instinctive Hampel Outlier Detection ping

HOD is the expansion of Hampel Outlier Detection (FCM) utilizes actualities, selectors and settles on the choice to anticipate the outcome, at first few examples are to be prepared to the framework in the wake of taking in the realities and all selector mixes the framework begin perform naturally to foresee the further results[7],the participation estimation of information.

• Web based gushing information preparing

A novel approach of web based gushing enhances the framework to identify the anomaly powerfully. The odds of events of exception is high at run time it is important to maintain a strategic distance from such defects.

ADVANTAGES OF PROPOSED SYSTEM

- Reduces the Time and space complexity
- Solves lower dimensional data set by composing higher dimensional data set.
- Supports online process of streaming environments.

IV. SOFTWARE ENVIRONMENT MATLAB

MATLAB (grid research center) is a multiworldview numerical figuring condition and fourthera programming dialect. Created by Math Works, MATLAB permits lattice controls, plotting of capacities and information, usage of calculations, making of UIs, and interfacing with projects written in different dialects, including C,C++, Java, Fortran and Python. In 2004, MATLAB had around one million clients crosswise over industry and the scholarly community.

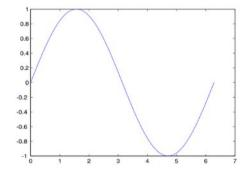


Fig.1. Waveform of Sine Function

```
[X,Y] = meshgrid(-10:0.25:10,-10:0.25:10);
f = sinc(sqrt((X/pi).^2+(Y/pi).^2));
mesh(X,Y,f);
axis([-10:10-10:10-0.3:1])
xlabel('{\bfx}')
ylabel('{\bfy}')
zlabel('{\bfsinc} ({\bfR})')
hidden off
```

This code produces a **wireframe** 3D plot of the two-dimensional unnormalized sinc function

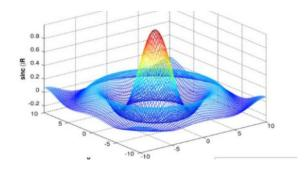


Fig.2. 3d Waveform of unnormalized sinc function

FILTERING THE DATA IN MATLAB

Different MATLAB IEEE capacities help you work with distinction conditions and channels to shape the varieties in the crude information. Sift information to smooth through high-recurrence variances or evacuate intermittent patterns of a particular recurrence.

Filter Function

The capacity y = filter(b,a,x) makes separated information y by preparing the information in vector x with the channel depicted by vectors an and b.

• Filtering Data

The sifted information, spoke to by the strong line in the plot, is the 4-hour moving normal of the check information. The first information is spoken to by the dashed line.

Discrete Filter

This illustration demonstrates to utilize the discrete channel to shape information by applying an exchange capacity to an information flag. Contingent upon your goals, the exchange work you pick may modify both the sufficiency and the period of the varieties in the information at various frequencies to create either a smoother or a rougher yield.

GUIDE

GUIDE provides several templates that you can modify to create your own GUIs. The templates are fully functional GUIs; they are already programmed. You can access the templates in two ways:

- From the MATLAB tool strip, on the HOME tab, in the FILE section, select New > Graphical User Interface
- If the Layout Editor is already open, select File > New.



Fig.3.GUIDE Quick Sort dialogue box



Fig.4.GUI template in Layout Editor

Select the blank GUI if the other templates are not suitable starting points for the GUI you are creating, or if you prefer to start with an empty GUI.

GUI with UI controls

The following figure shows the template for a GUI with user interface controls(uicontrols)displayed in the Layout Editor. User interface controls include push buttons, sliders, radio buttons, check boxes, editable and static text components, list boxes, and toggle buttons.



Fig.5.GUI with UI controls

The GUI also has a File menu with three items:

- **Open** displays a dialog box from which you can open files on your computer.
- **Print** opens the Print dialog box. Clicking **OK** in the Print dialog box prints the figure.
- Close closes the GUI.

Modal question dialog

The modal question dialog template displayed in the Layout Editor is shown in the following figure.

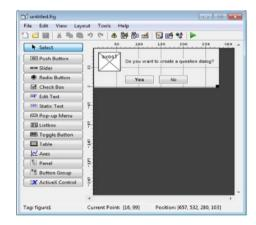


Fig.6.Model question dialog template

Running the GUI displays the dialog box shown in the following figure:



Fig.7.GUI displaying the dialog

REMOVEOUTLIERSPROGRAMMICALLY

This example shows how to remove outliers when curve fitting programmatically, using the 'Exclude' name/value pair argument with the fit or fit options functions.

Exclude Data Using a Simple RuleFor a simple example, load data and fit a Gaussian, excluding some data with an expression, then plot the fit, data and the excluded points.

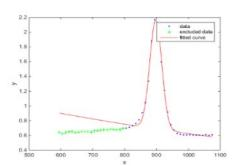


Fig.8.Exclude data from group

Exclude Data by Distance from the Model

It can be useful to exclude outliers by distance from the model, using standard deviations. The following example shows how to identify outliers using distance greater than 1.5 standard deviations from the model, and compares with a robust fit which gives lower weight to outliers. Create a baseline sinusoidal signal:

$$X data = (0:0.1:2*pi)'; y0 = sin(xdata);$$

Add noise to the signal with non-constant variance: Fit the noisy data with a baseline sinusoidal model:

f = fit type('a*sin(b*x)'); fit1 = fit(xdata,ydata,f,'StartPoint',[1 1]);

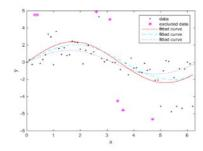


Fig.9.Exclude data by distance from group

V.SYSTEM IMPLEMENTATION

MODULE DESCRIPTION

- Data Structure Design.
- Filtering Data Fields.
- Memberships function of data processing for outlier detection.
- Identification of outlier

DATA STRUCTURE DESIGN

A data structure is a particular way of organizing data in a computer so that it can be used efficiently. Different kinds of data structures are suited to different kinds of applications, and some are highly specialized to specific tasks. Storing and retrieving can be carried out on data stored in both main memory and in secondary memory. The medical diagnosis application domain is taken into consideration for detecting outlier thus medical data base scheme is designed with various parameters of patient.

FILTERING DATA FIELDS

A data filter is a group of criteria that segments a subscriber list or data extension. The data filter segmentation is based on subscriber attribute values or measures you create from behavioral data. Data filters provide far more sophisticated list segmentation than was previously available with the groups feature.

MEMBERSHIPS FUNCTION OF DATA PROCESSING FOR OUTLIER DETECTION

The membership function of a fuzzy set is a generalization of the indicator function in classical sets. In fuzzy logic, it represents the degree of truth as an extension of valuation. Degrees of truth are often confused with probabilities, although they are conceptually distinct, because fuzzy truth represents membership in vaguely defined sets, not likelihood of some event or condition.

IDENTIFICATION OF OUTLIER

An outlier is a measurement that appears to be much different from neighbouring observations. The data's which is deviates far among other normal data fields is labeled as an outlier, the marked outlier is then examined by verify its member ship value. From the grouped cluster of normal and abnormal data fields (outliers) HOD is learned the entire cluster group and predict the possible outliers.

VI.RESULTS AND DISCUSSION

In our past work, Bo Liu et al have dealt with the procedure recognizing exception in customary technique, typical information was utilized to develop a model and the information which does not fit in that model would be dealt with as an anomaly. However the typical information gets contorted because of manual mistake, framework blunder or different sorts of mistake .HOD help to anticipate the exception by contrasting the ordinary information and the neighbor information and utilize a worldwide classifier to group the typical information and anomaly information.

VII.CONCLUSION AND FUTURE WORK

The proposed technique for HOD is the new model of anomaly location. It works naturally and predicts the information questions subjectively. HOD will delineate unpredicted information protest accurately by look at the actualities and selectors mixes to anticipate the blemished information marks. At first few examples are prepared to the framework. In the wake of preparing the framework begins taking in the information objects. The proposed work concentrates on web based spilling condition informational index, comprising of different constant applications and the issue of flawed information marking on element change of informational collection. The HOD keep tracks the information fields progressively to recognize the events of exception at the run time.

REFERENCES

[1] Angiulli F, FassettiF.'Dolphin: An efficient algorithm for mining distance-based outliers

- in very large datasets' .ACM Trans. Knowl. Discov. Data, vol. 3, no. 4, pp. 1–57.
- [2] Breunig M M, Kriegel H P, Ng R T, Sander J.(2000) 'LOF: Identifying density-based local outliers'. Proc. ACM SIGMOD Int. Conf. Manage. Data.New York, NY, USA.pp.93–104.
- [3] Bernard Van Cutsem and Isak Gath.(1993) ,'Detection of outliers and robust estimation using fuzzy clustering'. Computational Statistics & Data Analysis.
- [4] Bhaduri K, Matthews B L, Giannella C.(2011), 'Algorithms for speeding up distance-based outlier detection'. Proc. ACM SIGKDD Int. Conf. KDD,New York, NY, USA, pp. 859–867.
- [5] Chen F, Lu C T, Boedihardjo A P.(2010), 'GLS-SOD: A generalized local statistical approach for spatial outlier detection'.Proc. ACM SIGKDD Int. Conf. KDD, New York, NY, USA, pp. 1069–1078.
- [6] Chandola V, Banerjee A, Kumar V.(2009), 'Anomaly detection: A survey'. ACM CSUR, vol. 41, no. 3, Article 15.
- [7] Eskin E.(2009), 'Anomaly detection over noisy data using learned probability distributions'. Proc. ICML, San Francisco, CA, USA, pp. 255–262.
- [8] Elpiniki I. Papageorgiou Member IEEE, and Dimitris ,Iakovidis K. (2013), 'Intuitionistic Hampel Outlier Detections'. IEEE Transaction on Fuzzy systems, vol. 21, No. 2.
- [9] Ghoting A, Parthasarathy S, Otey M E.(2008), 'Fast mining of distance-based outliers in high-dimensional datasets'. Data Min.Knowl.Discov,vol. 16, no. 3, pp. 349–364.
- [10] Hido S, Tsuboi Y, Kashima H, Sugiyama M, Kanamori T. (2011), Statistical outlier detection using direct density ratio.